

Busuu

How Busuu works

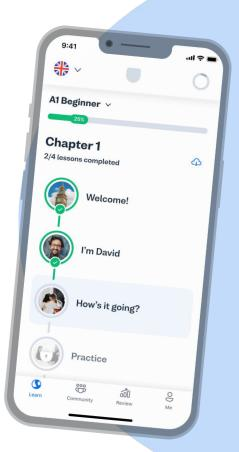


Welcome to Busuu

It's great to have you on board!

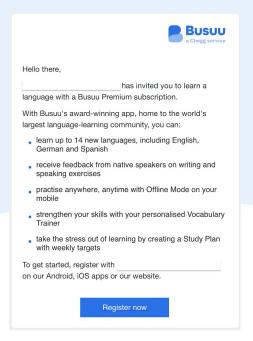
With Busuu, you'll:

- Learn in your own time with short, self-paced lessons available on and offline, that fit around your day
- Get smarter with your own Study Plan to keep your learning on track, and Al-enabled tools that help you master trickier vocab and grammar
- Find support from the Busuu community of learners around the world, giving friendly feedback
- **Practise pronunciation** sharing voice recording exercises with our community of native speakers
- Speak like a local with real-life phrases to help you talk to colleagues and friends with confidence



How to register

1. You'll get an invitation to Busuu sent to your email. Read this and click 'Register now'

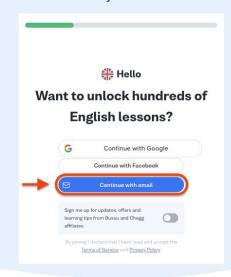


2. This will take you to the Busuu portal, where you'll select the language you'd like to start learning



3. If you're signing up via the web version, select 'continue with email' and create your Busuu account password

NOTE: Remember to use the email where you received your invitation!*

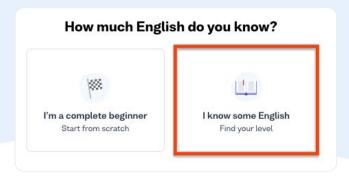


*If your organisation has **Single sign-on (SSO)** integration with Busuu, you must create your Busuu Account through that portal, no invitation email will be sent.

Your Placement Test

A simple placement test helps us make sure your learning is exactly where you need it.

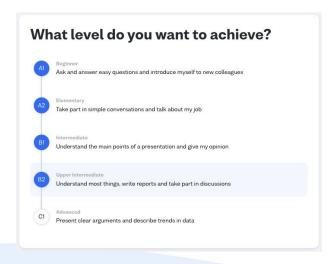
- The test covers your existing grammar, vocabulary and listening knowledge
- Set aside time to complete your Placement Test, it typically takes only a few minutes
- Want to retake your test? You can do so anytime in your Busuu profile settings

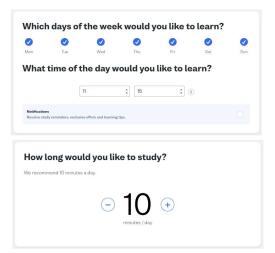




Your Study Plan

Setting up a Study Plan makes learners 5x more likely to stick with their study





You can also use Study Plan to track your fluency!



Now that you're registered, you can download the Busuu app

You can use Busuu via the web browser on your computer, or via the Busuu App on your smartphone.

We suggest using the Busuu App. That way you can study whenever and wherever you are, achieving learning outcomes faster.

Ownload the Busuu App via the Google Play Store or App Store.











Languages on Busuu

14 languages

All languages are accessible 24/7 and can be studied simultaneously

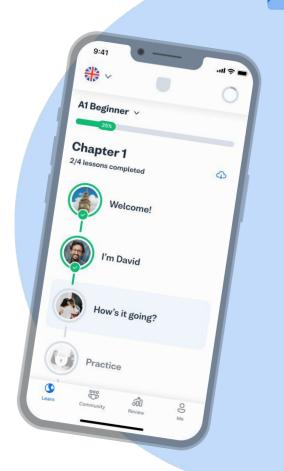
- English
- Spanish
- French
- German
- Italian
- Dutch
- Portuguese

- Polish
- Turkish
- Japanese
- Chinese
- Russian
- Arabic
- Korean

15 interface languages

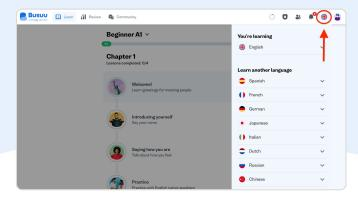
- English
- Spanish
- French
- German
- Italian
- Portuguese
- Polish
- Turkish

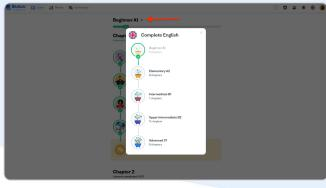
- Japanese
- Chinese
- Russian
- Arabic
- Bahasa Indonesian
- Vietnamese
- Korean



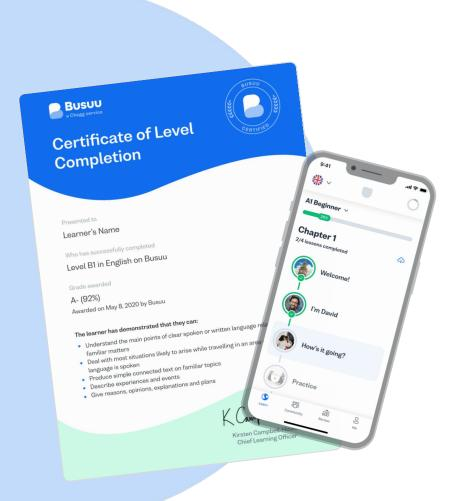
Your courses

- 1. Click on the country flag to select the language or course you want to learn
- 2. There are different topics: our complete course (A1-B2/C1 CEFR), or pronunciation, business and more
- 3. Choose the level you'd like to start studying
- 4. Lessons are grouped into chapters, with checkpoint tests between each chapter to track your progress









Busuu Certificates

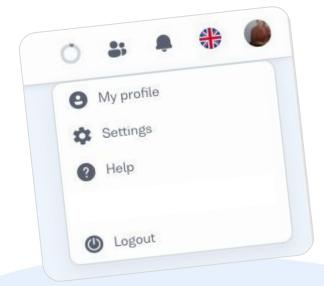
All Busuu content is aligned with the <u>Common European</u> <u>Framework of Reference (CEFR)</u>, an internationally recognised standard that assesses you as you progress.

- Official personalised Busuu Certificates sent by email
- CEFR Levels A1 to C1 CEFR + Business (ENG, FR, and NL)
- Available for: English and Spanish (up to C1); Italian,
 French, German, Dutch, and Portuguese (up to B2);
 Japanese (up to B1); Korean (up to A2); Chinese and
 Russian (only A1).

^{*} If you fail to pass a level, you can retake your end-of-level test after 14 days.

Getting to know your Busuu account

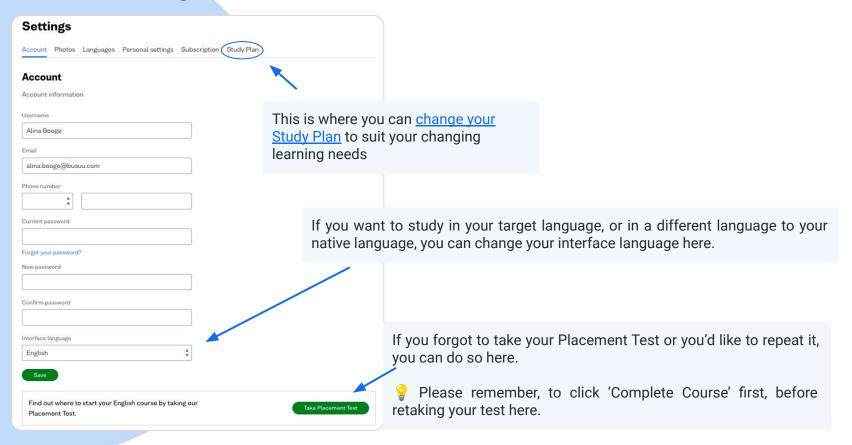




Here you'll see an overview of your learning progress, your community conversations and feedback you've received from other learners.

This will take you to our <u>FAQ page</u> where you can learn about our technology, profile settings and much more.

Your settings





Contact Busuu Support team@busuu.com